

# DEVILBISS POCLEAN 2

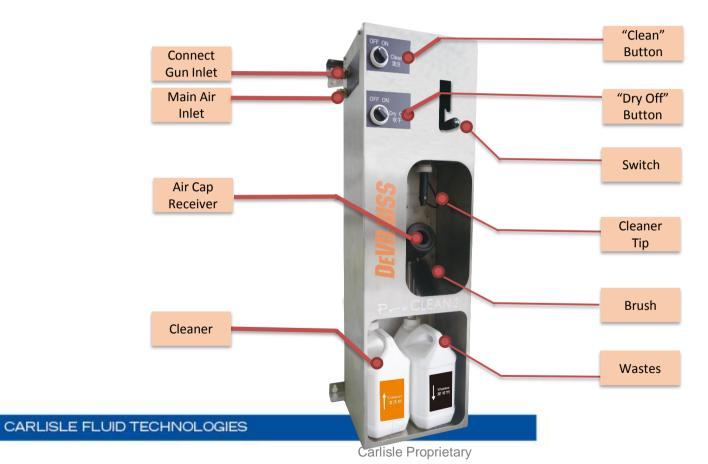
### PC2 GUN WASH CLEANING MACHINE

Faster • Cleaner • Efficient



### **INFO OF MACHINE**







### **ADVANTAGE**



Easily Operate

Save Time

Save Waste





### **FIRST USE**



• Fixed the machine on the wall











CARLISLE FLUID TECHNOLOGIES

### **FIRST USE**



◆ Connect the compress air line to "Main Air" inlet







2. Fix Quick detach fitting



3. Connect air line



## **PREPARATION**




◆ Remove the paint CUP





### **PREPARATION**








CARLISLE,

◆ Step 1: Connect the gun to air line







◆ Step 2: Put the gun into air cap receiver







◆ Step 3: Remove the switch, Put the gun's fluid right to cleaner tip





to cleaner FLUID TECHNOLOGIES


◆ Step 4: turn on "clean" button ,waiting 4 seconds, until clean solution to cleaner tip





CARLISLE,

◆ Step 5: Press the gun trigger 5 seconds, then loose, repeat it for 3 or 5 times.





CARLISLE,

◆ Step 6:Take the switch to original location, remove gun from cleaner tip, using brush to clean air cap and gun body.





LARLISLE RELIED TECHNOLOGIES

◆ Step 7: turn off the "Clean" Button, turn on the "Dry Off" Button at the same time.









The total cleaning process less than 1 minute!







# **Thank You**

CARLISLE FLUID TECHNOLOGIES

