DeVilbiss Professional Spray Gun Cleaning Kit

GTI PRO

High Efficiency




KK-4584 Gun Cleaning Kit contents





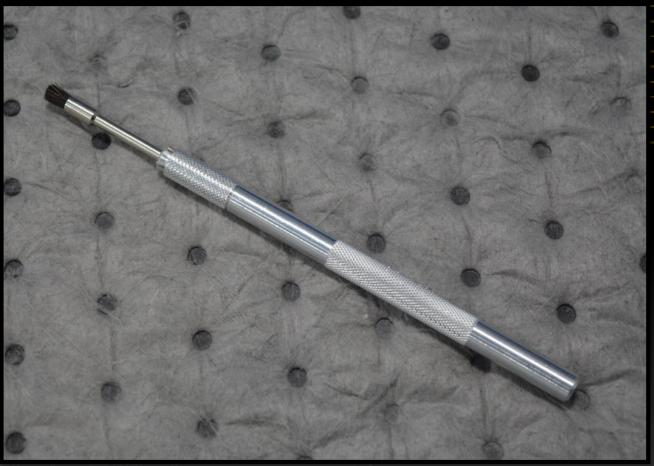
1/2" Brush



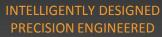
iigh Liticiency

T E 4 O





ligh Efficiency TFA0





Cleaning Needles and Handle

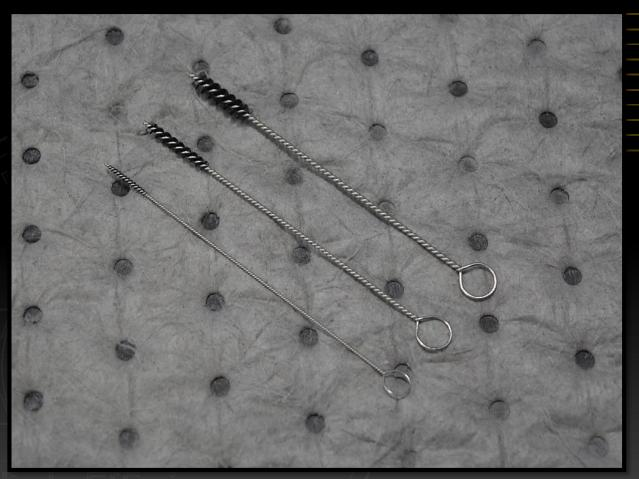


ligh Lificiency

T E 4 O



3-Piece Mini-Brush Set



ligh Liticiency

F E 4 O









General Purpose brush



T E 4 O





1/2" Brush

Cleaning the gun fluid inlet







¹/₂" Brush

Cleaning the gun air inlet





1/2" Brush

 Cleaning the gun body – air and fluid passages






1/2" Brush

Cleaning the gravity cup outlet





Cleaning inside the fluid tip






Cleaning inside the air cap





 Cleaning any area that requires a smaller, stiffer brush





Cleaning Needles

Cleaning the air cap holes

NOTE: Keep the needle straight when cleaning the holes, otherwise you may damage the air cap.






3-Piece Mini-Brush Set

Cleaning the centre hole of the air cap





3-Piece Mini-Brush Set

Cleaning the horn holes of the air cap from the front to the back





Pick

 Removing the air cap retaining ring clip





Pick

Removing the internal gun seals





Black Handled Brush

Cleaning the gun body







Cleaning the air cap





Black Handled Brush

Cleaning the trigger





Black Handled Brush

Cleaning the gun controls



DeVilbiss Professional Spray Gun Cleaning Kit

GTI PRO

High Efficiency

